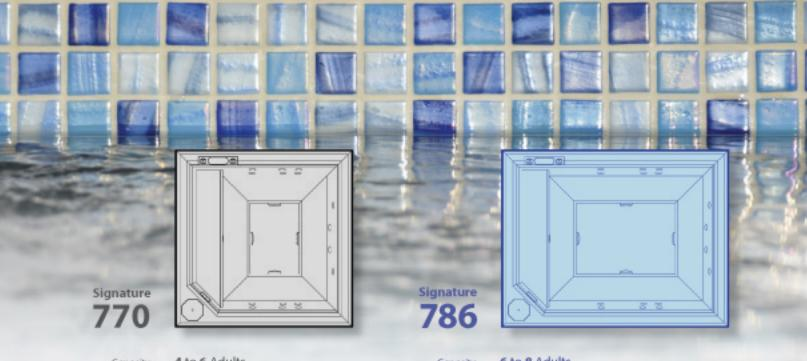
Signature Series Spas :: SPECIFICATIONS



4 to 6 Adults Capacity:

84" x 84" x 41.5" (includes 6" frame height) Dimensions:

340 Gallons Water Volume:

774 lbs. Frame Mounted Equipment Spa Weight:

> 3610 lbs. Total Weight with Water 602 lbs. Shell Only - No Equipment 3438 lbs. Total Weight with Water

NOTE: Unless otherwise noted for the 786 model in BLUE, all the Specifications and Equipment Packages

are the same, and available on both models.

6 to 8 Adults Capacity:

84" x 102" x 41.5" (includes 6" frame height) Dimensions:

456 Gallons of Water Water Volume:

955 lbs. Frame Mounted Equipment Spa Weight:

4753 lbs. Total Weight with Water

783 lbs. Shell Only - No Equipment

4581 lbs. Total Weight with Water

30" overall :: 18" from waterline to bench seat, 12" from bench seat to spa floor Water Depth:

Stainless Steel Shell Material:

Frame: Fully integrated stainless steel frame Closed cell high density urethane foam Shell Insulation:

16 commercial grade adjustable hydrotherapy jets Jets: 13" wide bench 'open plan' seating on all four sides Seats: (1) LED underwater color wheel light / low voltage Lighting:

Tile Trim: tile on top lip, waterline, floor, steps, and benches Finish:


Stainless Steel: #2 non-directional buffed on walls, foot-well, & step risers

IAPMO Certified, VGBA Compliant, AWS Certified Welding Certifications: 25-years structural stainless steel shell, 5-years tile adhesion, Warranty:

1-year plumbing, 3-years Pentair components (parts and labor)



Signature Series Spas :: STANDARD TILE SELECTIONS






Nature Air Force - 1 x 2 Brick Layout



Nature Pearl River - 1 x 2 Brick Layout



Nature Royal - 1.5 x 1.5



Nature Dark Blue - 1.5 x 1.5



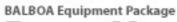
Cloud Mix - 1 x 1 Marble Blue - 3 x 3



Standard Tile Selection

Our thoughtfully curated standard tile packages take all the guess-work out of choosing a finish that compliments our stainless steel spas.

With eight modern and fashion forward options, you are bound to find one that reflects your own tastes and home decor.



Frame Mount

Balboa frame-mounted equipment package integrated beneath the stairs of the vessel.

Electric Heater 5.5 kW Balboa Control Platform

5.5 kW Auxiliary Heater (11 kW overall)

Operation Spa-Side Control

Wi-Fi Control / App Based

Pumps Waterway Executive 3hp

Filtration 100sq.ft. Cartridge Filter

Prozone Eco Master Hydroxyl Generator, With UV-C and Ozone Sterilization

Electrical Power Requirements

Service #1 Control System with 5.5 kW Heater

120v/230v, Single Phase, Ampacity 46

requires 60 Amp GFCI Circuit

Service #2 Auxiliary 5.5 kW Heater

230v, Single Phase, Ampacity 23 30 Amp GFCI Circuit Required **PENTAIR Equipment Package**

Frame Mount

Pentair frame-mounted equipment package integrated beneath the stairs of the vessel.

Electric Heater 11 kW Raypak

Operation Pentair Spa-Side Control

Pentair Intellicenter Control Center, Home automation & Wi-Fi ready

App based / Web based

Pumps Pentair Intelliflo Variable Speed

Filtration 100sq.ft. Cartridge Filter

Prozone Eco Master Hydroxyl Generator, With UV-C and Ozone Sterilization

Electrical Power Requirements

Service #1 120v/230v, Single Phase, Ampacity 83

105 Amp Circuit Required

Pentair Equipment Package

Remote Base

Pentair remote equipment package to be installed within 50 feet of the vessel.

Electric Heater 11 kW Raypak

Operation Pentair Spa-Side Control

Pentair Intellicenter Control Center,

Home automation & Wi-Fi ready

App based / Web based

Pumps Pentair Intelliflo Variable Speed

Filtration 100sq.ft. Cartridge Filter

Prozone Eco Master Hydroxyl Generator, With UV-C and Ozone Sterilization

Electrical Power Requirements

Service #1 120v/230v, Single Phase, Ampacity 83

105 Amp GFCI Circuit Required

NOTES: For 208v service, a Buck & Boost transformer should be supplied and installed by others.

IMPORTANT: All onsite electrical connections MUST be performed by a licensed electrical contractor, to meet or exceed local and state codes.

